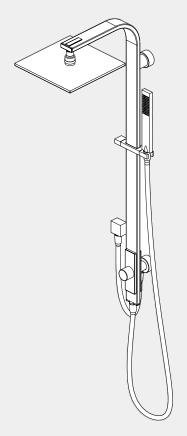
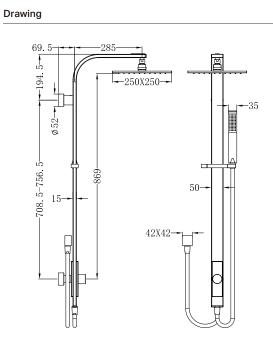
Astra Rain Square Twin Shower Double Hose



Versions:202401



Specifications

Watermark License WM-060093 Temperature Rating

Min 1°C-Max 75°C Pressure Rating Min 150kpa - Max 500kpa

Finish & SKU

Chrome NR281305dCH

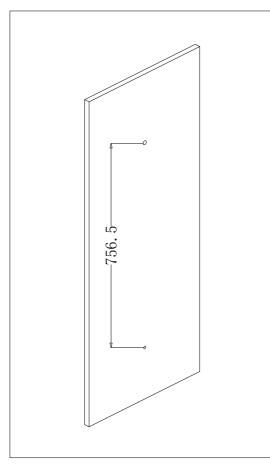
Matte Black NR281305dMB

*Dimensions are nominal measurements only.

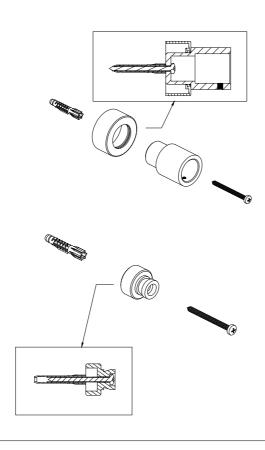
Packaging Includes

1x Shower Arm 1x Shower Rail 1x Shower Head 1x Hand Shower 1x 1.5m PVC Shower Hose For Hand Shower 1x 0.5m PVC Shower Hose For Elbow

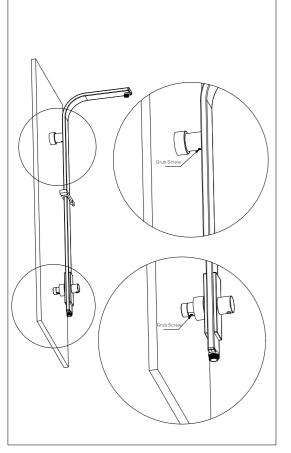
Nero



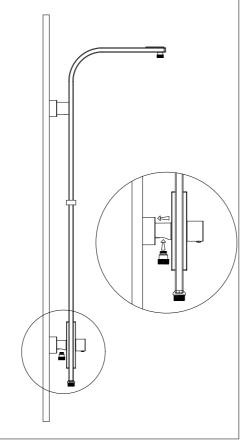
1.Drill two vertical holes in the wall, 756.5mm apart.



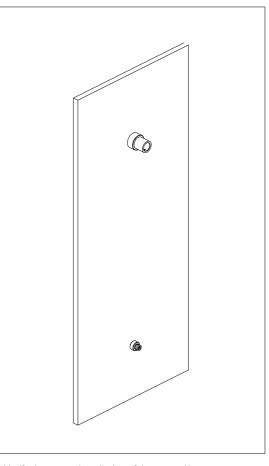
2.Insert the expansion screws into the holes, then attach the backplate and fixing bracket using the provided screws.



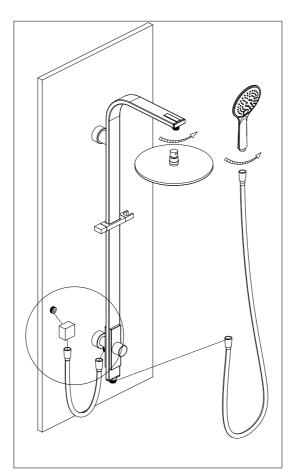
5.Push the shower rail onto the brackets firmly and tighten with the grub screw.



 $6.\mbox{Adjust}$ the bottom bracket so the water inlet connection thread is exposed.

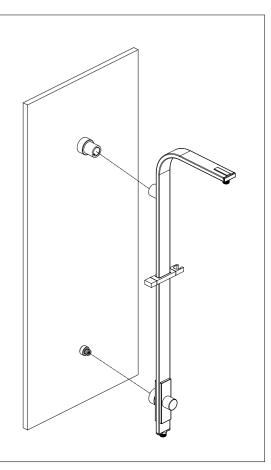


3.Verify the secure installation of the top and bottom brackets as shown in the image.



7. Attach the elbow to the water inlet. Connect the 0.5m hose from the elbow to the inlet connection, and the 1.5m hose from the lower end of the rail to the hand shower.

 \sim



4.Place the shower rail onto the mounted brackets.

 \mathcal{O}

Nero

Nero

info@nerotapware.com.au nerotapware.com.au

11-13 Buontempo Road Carrum Downs Vic 3201

